

Care Home Winter Readiness Pack 24/25

Preparing for winter is an important part of support to residents and staff in care homes across the Greater Glasgow and Clyde area.

This pack contains a range of useful winter readiness information and planning resources. The information in the pack is aligned with good practice and national guidance, and is intended to complement local arrangements.











Contents

Planning	
Future Care Planning	3
Vaccinations	4
Technology	5
Supporting residents health and wellbeing	
Nutrition and hydration	6
Skin	7
Keep moving	8
Reducing the risk of falls	9
Infection prevention and control	10 11
Managing an outbreak	11
Recognising deterioration	10
Responding to deterioration - RESTORE2/RESTORE2 Mini	12
Supporting residents with delirium	13
Rockwood Clinical frailty scale	14 15
Supportive Palliative Action Register (SPAR)	15
Supporting unwell residents (managing complexity)	10
Managing falls	16
Managing respiratory symptoms	17 18
Medicines	10
Additional support for complex care	15
Communication	
Getting your message across (SBARD)	20
Talking with relatives	21
Supporting last days of life	
Care after death	22
Resources of families and staff	23
Taking care of staff	
Self-care for staff	24
Support for leaders	25
Checklist and acknowledgements	26
-	

Future care planning (

A Future Care Plan (FCP) (previously known as Anticipatory Care Plan) is a record of someone's wishes. It should be created over time and reflect conversations between a resident, the people that matter to them and the health care professionals that work with them.

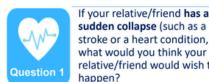
These conversations support resident choices about future care, including information about specific treatments or care that would be appropriate for them, when they would consider or accept this care, and where they would like to be cared for.



It can be helpful to think about some questions and scenarios that might occur, and what we should do in these situations.

More information on the 3 question pilot

3 Questions





relative/friend would wish to happen? If your relative/friend had a serious infection that was not improving with an antibiotic tablet or syrup, what do you think your relative/ friend would

If your relative/friend has a

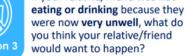
stroke or a heart condition,)

what would you think your



3

wish to happen? If your relative/friend was not eating or drinking because they





Keep them comfortable, treat any pain or other symptoms and care for them at home.

NHS



Contact NHS24/GP (or family) to help decide whether to send them to hospital instead of dialling 999.



Send them to hospital for investigations and treatment such as drips and treatment into vein.

What to do with the Future Care Plan

- Make sure a copy is easily accessible in the resident's file
- If possible, share it with other health and social care professionals in your locality who can update the Key Information Summary (KIS). This is an electronic record which NHS24. the Scottish Ambulance Service and hospitals can access.

Resources

Future care planning information for care homes



FCP Champion opportunities





Vaccinations

Resident vaccination programme

Respiratory infections, such as covid and flu, can spread easily and cause serious illness for vulnerable people. Vaccination helps to build up immunity to viruses, so that the body can more easily fight them if infected. Like all medicines, no vaccine is completely effective, and some people may still get covid and flu despite having a vaccine, but any illness should be less severe.

Vaccinations support care home residents in the same way, and help to limit the onward spread of infection in the care home.





NHS

Social care staff who work with service users are being offered the flu and COVID-19 vaccines.

Staff vaccine programme

Health and social care staff who work directly with residents, or provide care and support services, are eligible for the flu and COVID-19 vaccines this year.







<u>NHS Inform</u> <u>Winter Vaccines</u>

Vaccination Helpline 0800 030 8013



Technology

The contribution of technology to health and social care is growing. Digital apps such as the Right Decision Service give health and social care staff access to a wealth of information at the touch of a button.







The Right Decision Service is a 'Once for Scotland' source of digital tools that enable people to make safe decisions quickly 'on the go', based on validated evidence. It provides health and social care organisations with tools to build decisionready guidance, pathways, risk scoring tools, shared decision aids and other decision support resources.

Find out more <u>here</u> You can download the service as an App or use the web based resources. Technology enabled care and video consultation services support quicker access to advice, support and treatment, in the comfort of the care home environment.

Near Me



Video consultations

Near Me is a video consulting service that enables people to attend appointments from home.

To access this you need a device for making video calls like a smartphone and an internet connection.

The website contains resources and free learning opportunities for care homes.





As outlined in the NHSGGC Primary Care Strategy 2024-2029, technology has the potential to give quicker access to care and improved resident outcomes.

Nutrition and hydration

Our bodies can react differently to the cold, making it harder to manage some health conditions and more difficult to fight infections. Within NHSGGC, the Malnutrition Universal Screening Tool (MUST) is used to screen all residents to identify malnutrition risk. For more information about nutrition in care homes, please click <u>here</u>.

Eating and drinking tips to stay well this winter:

- Increasing protein sources will support maintenance of muscle mass, keeping the body stronger to fight infection. Protein sources include meat, poultry, fish, eggs, milk and dairy, tofu, nuts and seeds.
- Encourage healthy snacking. Sometimes appetite can decrease in the winter months so it is important to follow a small and often approach, offering nourishing snacks between meals.
- Make mealtimes count. Healthy meals consist of protein, carbohydrates, healthy fats and fruit/ vegetables. A balanced diet will help residents obtain all vital nutrients throughout the day. For more information have a look at the mealtime experience poster <u>here</u>

Get a vitamin boost:

- Vitamin C boosts immunity. Find it in citrus foods, strawberries, red peppers, and cruciferous vegetables (e.g. broccoli, cauliflower and sprouts)
- Vitamin B12 helps support cognitive health and memory. Find it in eggs, milk and dairy, meat and some seafood
- Vitamin A and K support many things, including bone health and immunity. Good sources include leafy greens, dairy products and tofu.

Making the most of familiar foods

If a resident is unwell, or their appetite is poor, it can be useful to offer nourishing versions of foods you know they like. For further ideas check out the food first poster.



Offer regular fluids:

It can be hard to stay hydrated when the weather is colder. Encourage residents to drink regularly throughout the day.

For more information have a look at the <u>hydration poster</u>.



How to offer fortified milkshakes

If a resident scores a MUST of 1 or above and is started on a MUST Step 5 pathway, fortified milkshakes can be an important source of additional nutrition. For more information please have a look at <u>our resources</u>.



Skin

Colder weather and indoor heating can cause increased moisture loss, so during the winter months your residents' skin might be drier. This can make skin feel rougher, itchy, or flaky, increasing the risk of skin breakdown from skin tears, moisture associated skin damage and pressure ulcers. Thankfully there are lots of ways to protect your residents' skin

Skincare

Moisturisers (emollients) can help smooth and hydrate the skin. Creams and ointments are more effective and less irritating than lotions. Recent studies within care homes have shown that keeping residents' skin moisturised and supple with application of emollients can significantly reduce skin tears and pressure ulcers.

Shorter baths or showers

Contact with water, and non pH balanced soaps, can strip away the skin's protective oily layer, leaving skin irritated. So, try to keep baths and showers as short as possible, and use pH balanced cleansing products. Gently pat dry the skin and apply emollients straight after to lock in the hydration

Stay hydrated and eat well

Drinking water boosts our skin moisture levels. We know that if we're dehydrated our skin will feel dry. We often don't feel particularly thirsty during winter, but central heating can make us more dehydrated.

Eating foods that contain water can keep your skin hydrated. So try to eat foods like cucumber, tomato, spinach, broccoli, watermelon, apples, citrus fruits and berries.

Scan the QR code for more skin and wound care from the Right Decision Service



Scan the QR code to access the NHSGGC Prevention and Management of Skin Tears



Prevention

Keep moving

Physical activity helps manage stress and anxiety, improve sleep quality, and maintain mobility. Keeping care home residents active during the winter months, can be challenging, but is essential for their physical and mental well-being.

Here are some practical ideas and resources to encourage activity among residents during winter:



Indoor Walking: facilitate walks within the care home or local venues such as shopping centres, cafes, or garden centres. Museums and stately homes can also provide a change of scenery and an opportunity for gentle exercise.

Indoor Gardening: Cultivating indoor plants can be a rewarding winter activity. Staff can assist residents in setting up a small indoor garden in a conservatory, greenhouse, or even on a window sill. Engaging in tasks such as pruning, re-potting, or planting seeds provides physical activity while allowing residents to maintain a connection with nature.





Festive Preparations: The holiday season offers numerous opportunities for residents to stay active through festive activities. Staff can involve residents in wrapping presents, decorating the care home, or light baking. These tasks not only promote physical activity but also foster a sense of community and shared experience among residents.




For further information and resources on keeping residents active and engaged in meaningful activity in winter and throughout the year visit the resource section under <u>Meaningful Activity - Keep Moving</u>

Reducing the risk of falls

Falls can have a serious impact on a resident's health and wellbeing. Falls cannot always be prevented but there are many simple things that you can do to promote the health of your residents and to try and reduce the risk of falls and injury.

Completing a regular Falls Risk Assessment and developing a falls care plan will help to reduce the risk of your resident falling. Click the posters for a more in-depth look.





9

NHS HSCP CHCP OF A

Suitable Footwear for Care Homes

This guidance will support you to raise awareness visitors of things to consider when choosing foot This can in and ba Where possible, residents should be encouraged to choose shoes rather than slippers

Examples of Good Footwear

- Secure fastening (laces, Velcro) to
- onto the foot wi ufficient width, depth & length duce pre
- road heel base to h
- atural materials to ab

- **Examples of Poor Footwea**
- No secure fastening: shoe could fall off your foot.
- Backless type footwear/Sandals Little or no support. Not secure and your foot is not stabilised.
- ooth soles: increases you slip risk.
 - Soft stretched fabric: your fo
 - Heels: posture puts strain on joints, makes your foot & ank unstable and increases instab ot & ankle



Video resources include:

- Falls facts and risk factors
- Reducing falls risk
- Vision and Hearing
- Footwear and foot health
- Mobility and Physical activity

WATCH VIDEO

- · Dizziness, blackouts and palpitations
- Medication
- Consequences of falls

Access all falls prevention resources



NHSGGC care home winter readiness pack

Infection prevention and control

Standard Infection Control Precautions (SICPs)

SICPs are the basic infection prevention and control measures, whether infection is known to be present or not. SICPs should be applied **by all staff, in all care settings, at all times for all residents.** By following SICPs you are helping ensure the safety of residents, staff and visitors in your care home.

Transmission Based Precautions (TBPs)

Examples of when TBPs are required include: when caring for a resident with vomiting and/or diarrhoea, or when caring for a resident with suspected respiratory infection not in keeping with their normal respiratory function.

Hand Hygiene is one of the simplest things we can do to help prevent the spread of infection. Scan the QR code to view our two short videos demonstrating hand hygiene technique. Remember alcohol based hand rub **should not be used** to carry out hand hygiene when caring for a resident with vomiting or diarrhoea illness.





You can find more on SICPs and TBPs by visiting the National Infection Prevention & Control Manual (NIPCM) and the sector specific <u>Care</u> <u>Home Infection Prevention & Control Manual (CH</u> <u>IPCM)</u>.



The manual includes materials such as posters you may want to display in your home to remind staff, residents and visitors of simple measures such as respiratory and hand hygiene. Also within the manual are helpful resources for staff including posters showing the correct order for putting on and removing PPE as well as guidance on glove selection.

Access additional resources to help refresh your knowledge of SICPS and TBPS



Managing an outbreak



Handy Tip

Consider influenza or Covid-19 as an alternative in residents with suspected chest infection or cough.

For further information on what to do in the event of an outbreak visit <u>COVID-19</u> - information and guidance for social and residential care settings

You can also visit the National Infection Prevention & Control Manual (NIPCM) and the sector specific Care Home Infection Prevention & Control Manual (CH IPCM) where you will find helpful resources for gastrointestinal and respiratory illness, including checklists and charts for recording resident symptoms.

Resources
Public Health Scotland
National infection prevention and control Manual

If you notice 2 or more residents or staff meeting the criteria below, occurring within 14 days, in the same area of the care home you might have an outbreak.

- a high temperature (>38C) or shivering (chills)
- a new, continuous cough this means coughing a lot for more than an hour, or 3 or more coughing episodes in 24 hours
- a loss or change to sense of smell or taste
- new or increased shortness of breath
- an aching body/headache/ sore throat
- diarrhoea this means three or more loose (liquid) stools in 24 hours or more frequently than normal for the person
- feeling sick or being sick

Please contact your local health protection team if you suspect an outbreak. You will be guided to take appropriate samples of up to 5 symptomatic people to help to confirm the cause of the outbreak.



Responding to deterioration

RESTORE2 is a physical deterioration and escalation tool for care/nursing homes, and is based on nationally recognised methodologies including early recognition (Soft Signs), the national early warning score (NEWS2) and structured communications (SBARD).

RESTORE2 is designed to support homes and health professionals to:

- Recognise when a resident may be deteriorating or at risk of physical deterioration
- Act appropriately according to the resident's care plan
- Obtain a complete set of physical observations to inform escalation and conversations with health professionals
- Speak with the most appropriate health professional in a timely way to get the right support
- Provide a concise escalation history to health professionals to support their professional decision making



Recognise Early Soft Signs, Take Observations, Respond, Escalate



RESTORE2 Mini is a shortened version of the full RESTORE2 tool and is ideal for introducing to residential homes (that are currently unable to take physical observations) to the concepts of soft signs and SBARD structured communication.

RESTORE2 Mini can help your team to:

 Identify if a resident is deteriorating and to get help earlier, supporting the resident to remain at home.

Resources

Wessex Patient Safety Collaborative: RESTORE2 and RESTORE2 Mini resources can be found on the Care Home Collaborative Website.



Supporting residents with delirium

Delirium is a mental state that causes confusion, disorientation, and problems thinking or remembering clearly. It usually starts suddenly, over days or hours but, if detected quickly and treated, it can be completely reversible!!

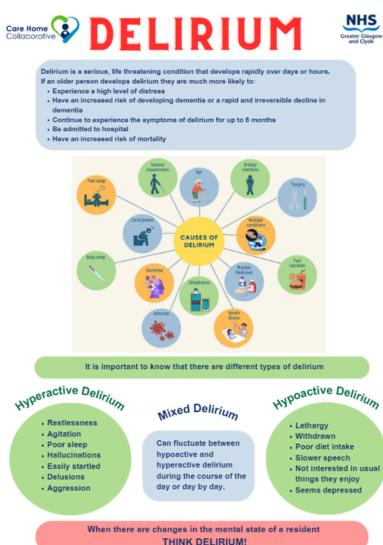




HIS (Health Improvement Scotland) resource outlining strategies and tools for the identification, management and prevention of delirium.

Prevent it, suspect it, stop it

Delirium can be prevented and treated. Remember the causes of delirium.





Rockwood Clinical Frailty Scale

Frailty Screening and Assessment

Screening can result in early detection of frailty, which can help make changes to plans or put support in place that can:

- Improve outcomes for residents
- Support residents to live well at home
- Potentially reverse the severity of frailty

The information can be recorded in the resident's Future Care Plan

Information on using the screening tool and access to a free 15 minute eLearning resource is available here







The Rockwood Clinical Frailty Scale is a measure of frailty based on clinical judgement, designed to grade the degree of frailty following a comprehensive assessment.

The scale has nine points from 1: Very Fit to 9: Terminally ill

	6	LIVING WITH MODERATE FRAILTY	People who need help with all outside activities and with keeping house. Inside, they often have problems with stairs and need help with bathing and might need minimal assistance (cuing, standby) with dressing.
胍	7	LIVING WITH Severe Frailty	Completely dependent for personal care, from whatever cause (physical or cognitive). Even so, they seem stable and not at high risk of dying (within ~6 months).
,	8	LIVING WITH VERY Severe Frailty	Completely dependent for personal care and approaching end of life. Typically, they could not recover even from a minor illness.
4	9	TERMINALLY Ill	Approaching the end of life. This category applies to people with a life expectancy <6 months, who are not otherwise living with severe frailty. (Many terminally ill people can still exercise until very close to death.)

SCORING FRAILTY IN PEOPLE WITH DEMENTIA

The degree of frailty generally corresponds to the degree of dementia. Common symptoms in mild dementia include forgetting the details of a recent event, though still remembering the event itself, repeating the same question/story and social withdrawal.



14 NHSGGC care home winter readiness pack

In moderate dementia, recent memory is very impaired, even though they seemingly can remember their past life events well. They can do personal care with prompting.

In severe dementia, they cannot do personal care without help.

In very severe dementia they are often bedfast. Many are virtually mute.

Clinical Frailty Scale @2005-2020 Rockwood, Version 2.0 (EN). All rights reserved. For permission: www.geriatricmedicineresearch.ca

Rockwood K et al. A global clinical measure of fitness

CLINICAL FRAILTY SCALE

1	1	VERY Fit	People who are robust, active, energetic and motivated. They tend to exercise regularly and are among the fittest for their age.
t	2	FIT	People who have no active disease symptoms but are less fit than category 1. Often, they exercise or are very active occasionally , e.g., seasonally.
t	3	MANAGING Well	People whose medical problems are well controlled , even if occasionally symptomatic, but often are not regularly active beyond routine walking.
•	4	LIVING WITH VERY MILD FRAILTY	Previously "vulnerable," this category marks early transition from complete independence. While not dependent on others for daily help, often symptoms limit activities . A common complaint is being "slowed up" and/or being tired during the day.
Á	5	LIVING WITH MILD FRAILTY	People who often have more evident slowing, and need help with high order instrumental activities of daily living (finances, transportation, heavy housework). Typically, mild frailty progressively impairs shopping and walking outside alone, meal preparation, medications and begins to restrict light housework.

Supportive Palliative Action Register (SPAR)

SPAR is a palliative indicator tool which can be used by care staff to assess change or decline in any resident with a life limiting illness in a care home.



- SPAR is a combination of a palliative performance scale score (<u>PPSv2</u>) which describes the resident's functional ability; and a "traffic light" system, which indicates how quickly their condition has changed.
- Staff use the tool to assess residents, looking for any changes in condition, recognising both deterioration and improvement.
- Each change in the "traffic lights" prompts reflective care and conversations with the resident and their loved ones about choices for future care planning.
- SPAR also offers evidence of change and decline to visiting care professionals, facilitating a holistic approach.

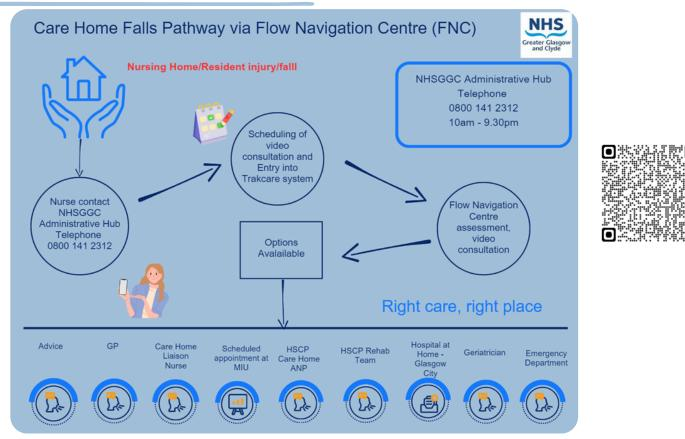
Key points

- SPAR can be used in conjunction with other indicator tools such as RESTORE2.
- SPAR is an ideal way to broach realistic conversations with relatives and loved ones.
- SPAR is a great way to evidence carer recognition of change and decline.

More information on SPAR



Managing falls



Care Home Falls Pathway via Flow Navigation Centre (FNC)

The Falls Pathway allows care home staff to quickly access support and advice when a resident has fallen.

- Using the Care Home Falls Pathway can help to avoid unnecessary visits to hospital.
- It can also help to keep residents comfortable at home in their own environment.

The support offered might include advice, and/or a next day appointment at a Minor Injury Unit (MIU) or a range of other community supports.

FNC - contact details NHSGGC Administration Hub 0800 141 2312 10.00 - 21.30

Care Home Falls Guidance Document

Think

Is an emergency ambulance required for the resident who has fallen?

Ask

Contact your GP, community team, flow navigation centre or NHS24 for clinical advice and support.

Do

Use assessment and observation to monitor for deterioration or injury in the hours following a fall. If available and safe, use appropriate lifting equipment. If it is unsafe to move someone who has fallen, keep them warm and reassure them until the ambulance arrives. Ensure you have up to date moving and handling training. Continue to implement existing falls prevention measures.

Managing respiratory symptoms

Feeling breathless can be frightening and stressful. There are simple actions you can take to help the resident.

- Positioning support with pillows, whether sitting up or side lying in bed
- Loosen tight clothing
- Open a window and allow air to circulate
- Encourage fluids and start fluid chart if appropriate
- <u>Breathing techniques</u>/relaxation techniques if the resident has a chronic respiratory condition.

If a resident develops any of the following new or worsening respiratory symptoms further action is needed:

- sounds more chesty or wheezy than usual
- breathlessness
- cough or cold symptoms
- yellow or green sputum

Where possible monitor the resident's vital signs.

Concerns should be escalated to a senior within the care home or advice sought from the appropriate health care professional.

Does the resident have an existing respiratory condition?

- What's normal for the resident?
- Have they had their prescribed medications?
- Do they have a rescue pack?
 Use this as instructed or seek advice from a healthcare professional.

Please consider these red flags:

- coughing up blood
- lips or hands changing colour
- chest tightness
- non-resolving chest pain
- severe or persistent hoarseness
- increase in rate of breathing which would affect their ability to speak in sentences

Consider, an urgent referral to the appropriate service, if this is applicable for your resident (please refer to their FCP and agreed plan of care).





Further respiratory resources

Medicines


Pharmacy First is available via all community pharmacies, and care home residents can access a defined list of medicines for common conditions. This includes treatment of conditions such as simple pain relief, cough, indigestion, hay-fever, skin conditions, dry eyes.

For times when some community pharmacies may be closed (at night and weekends) you may want to consider having a homely remedy policy in place. This allows care homes to keep a small stock of non-prescription medicines which can be used to treat minor conditions for up to 48 hours. These may include medicines like paracetamol, simple linctus and antacids.



Pharmacy First





Diagnosis of UTI should be based on any symptoms and guided by the Care Home UTI assessment tool.

National guidance recommends that we should not dipstick test urine of people over 65 years.



Taking antibiotics for UTI (or any condition) when they are not needed puts residents at risk of developing resistance

Just in Case medication

Residents who are approaching the end of life should have access to just-in-case medicines, ordered proactively, to ensure supply is at the care home when needed. A palliative Kardex should accompany the supply of medicines and any unnecessary medications should be reduced or stopped.

<u>Scottish Palliative</u> <u>Care Guidelines</u> -Right Decision Service



Polypharmacy

People living in care homes may have several conditions for which they are taking medication. This can result in polypharmacy, which is described as the use of multiple medicines.

Consider referring residents to their GP or Care Home pharmacy team for polypharmacy medication review if a resident is prescribed:

- 10 or more regular medicines
- multiple medicines that can cause sedation (eg medicines for stress and distress, sleeping or pain)
- medicines which can lower blood pressure or blood sugars

Manage my meds - Right Decision Service



Additional support for complex care



Your primary care team (Community Nursing Teams, ANPs, GPs, Pharmacist and others), along with local 'call before you convey' pathways, are the first point of contact for additional support if a resident deteriorates.

For additional support managing residents with complex needs, care homes should contact their local Multidisciplinary Team (MDT) and the Care Home Collaborative (CHC).

Additional support from the CHC includes

- Review of complex wounds
- Support and signposting for palliative care needs
- Support for environmental assessment for residents with dementia
- Support for IPC
- Links with specialist teams for the care of residents with complex needs
- Development of bespoke training tailored to reflect resident needs

For further details or support please enquire to the CHC on 0141 427 8254 or at ggc.chccontact@ggc.nhs.scot

Facilitating a complex admission to a Care Home

A 67-year-old visually impaired gentleman, living with Type 1 diabetes, and chronic kidney disease, needed admission to a care home. He also required renal dialysis in hospital three times a week. His family visited a local care home, as they wanted to keep their dad in familiar surroundings, maintaining his links to community and involvement in family life.

Their chosen care home was keen to support this gentleman, but also felt anxious about how they would be able to meet his needs. The care home manager reached out to the CHC for additional training to support the team prior to the gentleman's arrival.

The CHC team worked with acute colleagues, specialist dietitians and renal nurses, to develop a bespoke training package for the entire care home team. This created opportunities for the team to understand the particular needs of the gentleman and to feel confident in caring for him. The family were invited to the training sessions, giving them the opportunity to share their knowledge of their dad's condition and what mattered to them.

His daughter said that this approach gave the whole family confidence that their dad would be looked after safely within the home and that they could 'sleep well' at night.

This collaboration has built effective relationships between the gentleman, his family, the care home team and the renal dialysis unit. As a result the resident has been living well in the home for the last 6 months. This experience highlights how a coordinated and personalised approach to care can support residents with complex needs to live well within care homes.

Getting your message across

SBARD is widely used to support communication across different settings and different staff groups. It supports staff to plan and provide accurate resident information, making the reasons for escalation to health and care teams much clearer.

Situation

Who are you and where are you calling from? Who is the resident? What is the current situation? Provide NEWS score if available

What is the resident's normal condition?

Provide any medical history if available

How has their condition changed?



Getting your message across SBARD information



Assessment

Background

What have you observed?What have you done?Do you have any idea what the problem might be?It's no problem if you do not know, just say that you are worried

Recommendation

What would you like to happen next

• e.g. I would like you to come and see the resident in the next... What will you continue to do in the meantime (give medication/ repeat obs)

Decision

Summarise your agreed plans so that you are both clear on the ongoing support of the resident, and plans for further escalation



Communication

Talking to relatives

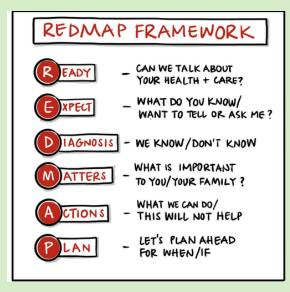


SAGE & THYME workshops support staff to use the evidence based skills required to provide person-centred support to people with emotional concerns or worries.

Using a memorable structure, each 2 hour 45 minutes online workshop reminds staff how to listen, and respond to distress in a way which empowers the resident. The workshops discourage staff from 'fixing', and demonstrate how to work with the resident's or relative's own ideas and solutions first.

REDMAP is a 6-step guide to conversations with people who are living with a serious illness, health condition or disability that may get worse at some stage, or older people who are becoming frailer, to help plan their care.





EC4H is an advanced interactive workshop which supports clinicians to talk about Future Care Planning, informed by an understanding of "what matters" to individuals and their families.

The focus is on initiating conversations about deteriorating health, people's priorities and plans for future care such as hospital treatments options, further admissions and CPR.









End of Life Aid Skills for Everyone (EASE) is a course designed to enable people to be more comfortable and confident supporting family and community members with issues they face during dying, death and bereavement.

EASE is designed for members of the public, and welcomes adults of all ages, experiences and walks of life. The course can be accessed by scanning the QR code.

Care after death

Any registered healthcare professional can carry out <u>Confirmation of</u> <u>Death</u> once they have undertaken the appropriate training and completed the competency requirements set for the Greater Glasgow and Clyde area.

Verification of Expected Death (VoED) is no longer used. Practitioners previously trained in this can follow the resources and self certify their competency.



What to do **after a death** in Scotland

... practical advice for times of bereavement 11TH EDITION REVISED MARCH 2017 Most people at some point in their lives find themselves responsible for making the arrangements after the death of a relative or friend.

It can be a difficult and worrying time, and this helpful booklet helps advise relatives of some of the things they may have to do.



Resources for families

Good end of life care recognises the importance of grief and provides bereavement care and signposting to sources of further support

Cruse Scotland Bereavement Support

The experience of bereavement often means that people's lives will never be the same. Sometimes they need help to manage their feelings. Cruse Scotland can provide them with time and support to work through these feelings and learn to live with their loss.

They have a free Helpline: 0808 802 6161


Monday to Friday 9am - 8pm Weekends 10am - 2pm



This national organisation provides support and advice to enable people to have open and honest conversations around death, dying and bereavement



Resources for staff



Support Around Death Scotland is an NHS Education for Scotland website which aims to support health and social care staff who are working with patients, carers and families before, at, and after death. It provides key information on the clinical, legislative, and practical issues involved.

Scan the QR code for a range of resources



Self-care for staff

People working in care spend their days caring for others, but it can sometimes be difficult to ask for help for themselves. A range of self-care and advice services for staff is shown below.



COPE Scotland offer some gentle ideas to help calm your mind, reduce worry, and find ways to manage stress. Learn to embrace selfcare



ACTION FOR HAPPINESS

Let's take action to be Happier and Kinder, Together



Action for Happiness brings people together and provides practical resources. We help each other learn evidence-based skills for happier living, feel a sense of belonging and commit to personal action to create more happiness, for ourselves and others.



Supporting staff





For staff to flourish and perform at their best, they need to feel supported. In fact, support from colleagues and managers is often reported as a key factor in good workplace wellbeing. Knowing the right thing to do to support staff through challenges they're facing isn't always easy though.

The National Wellbeing Hub is a partnership between national, local and professional bodies with a shared passion for looking after the wellbeing of health and social services staff, and contains a range of advice and resources.

Support for leaders

Leading to Change complements leadership development and support at local levels for the health, social work and social care workforces in the public, independent and third sectors.

Leading with kindness and inclusion, and working collaboratively with people will bring better leadership, and this is the key to a more thriving and resilient workforce within social work, social care and health. One that lets us focus on what really matters – the people we care for and who use our services.





Checklist

READY!

Suggested	checklist to	support	your care	home	winter	readiness	plan.
			J				

Future Care Plans have been reviewed and updated. Changes have been communicated to GP practice
Covid/flu vaccinations have been offered to all those eligible who live or work in your care home.
Staff have undertaken IPC training and are aware of how to manage an outbreak
Staff are able to recognise deterioration and confident in escalating concerns
Staff are aware of the Falls Pathway and how to access the Flow Navigation Service
Ensure contact details for your community teams are up to date
Check what support your community pharmacy can offer e.g Pharmacy First service, palliative care pharmacy details, public holiday contact details
Staff are aware of resources available to assist in talking to relatives, care after death and bereavement
Registered nursing staff have completed confirmation of death training (CoD)
Staff have access to wellbeing resources

This document was created using the South West Care Home Winter Readiness Pack by Cornwall and the Isles of Scilly Health and Care Partnership. The NHS GGC guide has been designed to complement and not replace local guidance and professional judgement. Full comprehensive guidance can be found in <u>NHS Inform</u> and <u>Public Health Scotland</u> and at the <u>NHSGGC Care Home Collaborative</u> websites.